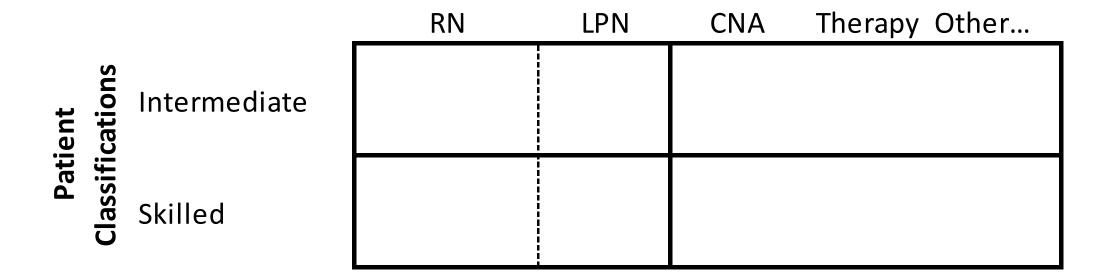
For illustrative purposes only

Structure of Illinois Regulatory Standard for SNF Staffing

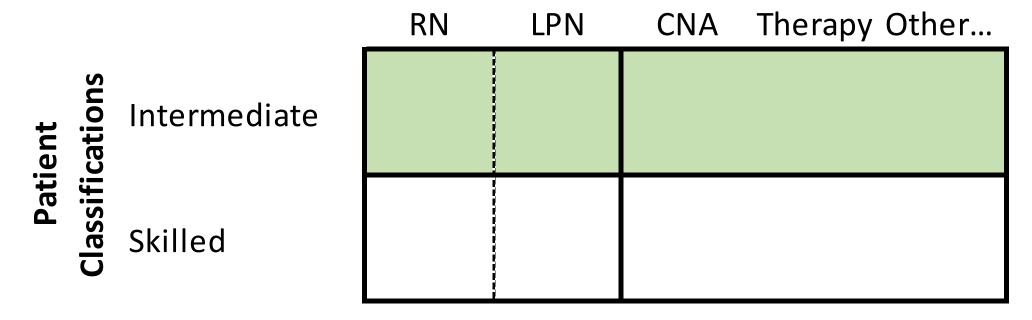
Staffing Effort (hours/day)



Each solid-line box in the diagram represents a unique patient-type + staff-type combination that contributes to compliance

Factors Contributing to Compliance with Regulatory Standard for SNF Staffing

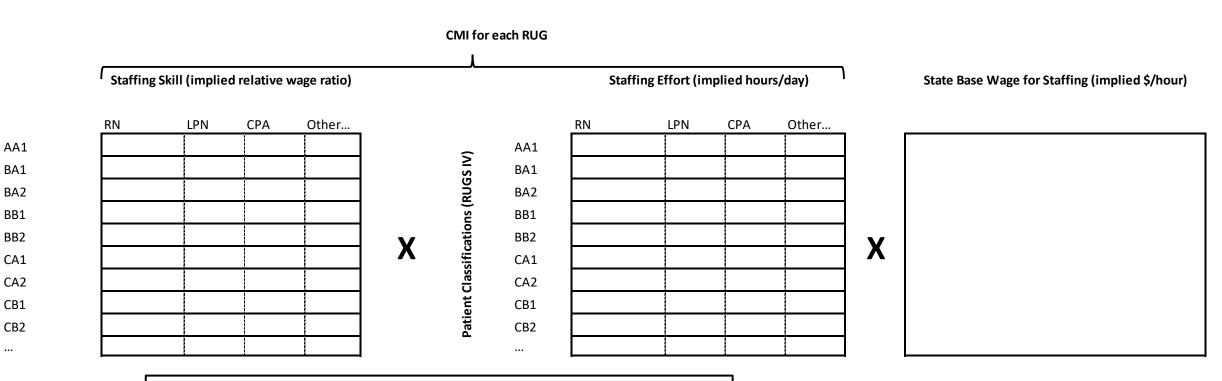
Staffing Effort (hours/day)



Shaded boxes represent factors contributing to compliance for example Resident A in 2020 (RUGS IV = BB1)

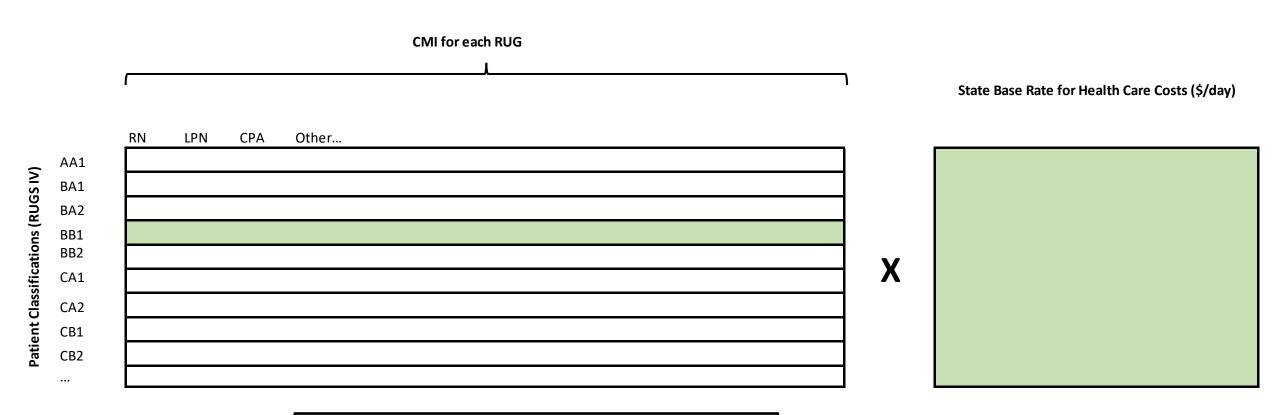
Development of Staffing Contribution to Existing State Per Diem

(separation of skill and effort and associated dotted line detail reflects initial, historical calculation of CMIs by Medicare)




Each solid-line box in the diagram represents a unique patient-type + staff-type combination that contributed to rate development

Factors Contributing to Payment with Existing State Per Diem



Shaded boxes represent factors contributing to the level of payment on behalf of example Resident A in 2020 (RUGS IV = BB1)

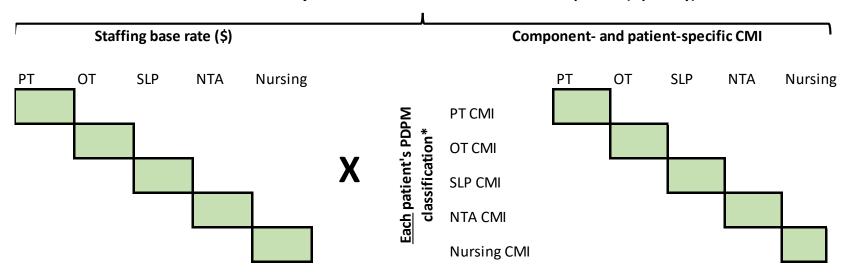
Development of New Medicare PDPM Per Diem for Staffing



Each solid-line box in the diagram represents a unique patient-type + staff-type combination that contributes to rate development

Factors Contributing to Payment with New Medicare PDPM Per Diem for Staffing

CMI-adjusted rate for each Patient for each component (\$ per day)



*CMIs are based on component-specific combinations of clinical category, functional score, neurologic conditions, RUGS-IV scoring and/or comorbidities

Shaded boxes represent factors contributing to the level of payment on behalf of example Resident A in 2020 (RUGS IV = BB1) VPD Adjustment (stage w/in limited stay)



(does not vary by PDPM patient classification)