# Nursing Facility Payment Review and Redesign

**Building Block #1: Staffing (Week 2)** 

10.8.2020

## Today's Agenda

- Recap and Overview
- Questions and brief comment from Staffing Week 1
- New Content: Staffing Week 2
  - NF Staffing in Illinois: available data and analysis
  - Potential policy objectives
- Questions and brief comment on today's content
- Next Steps and Request for content (e.g., on Quality)

## Purpose Statement

HFS proposes a structured and transparent approach to develop, deliberate, adopt and implement nursing home payments to achieve improved outcomes and increased accountability with an emphasis on patient-centered care. HFS believes the rate mechanism, funding model, assessment, quality metrics, and staffing requirements can and should be updated in conjunction with any new or additional appropriated funding. Further, additional federal funding should be captured to improve these areas through an increase in the current nursing home bed tax.

## Original Objectives and Principles

- Transparent, outcome driven, patient-centered model with increased accountability
- Transition away from RUGS to federal PDPM case-mix nursing component
- Modify the support and capital rate into a set base rate similar to Medicare non-case-mix rate
- End the \$1.50 bed fee and increase the occupied bed assessment to create a single assessment program which maximizes federal
  revenue
- Directly tie funding/rates/incentives to demonstrable and sustained performance on key quality reporting metrics
- Documentation to support, review and validation of level of care coding and appropriateness, outliers, actual patient experiences, etc.
- Align regulation and payment incentives to the same goals
- Ensure appropriate incentives for community placement, including both uniform and MCO-specific incentives
- Recalibrate/rethink payment for nursing home infrastructure to support emerging vision for the industry in the wake of the COVID-19 crisis, including single-occupancy rooms, certified facilities
- Integrate emerging lessons and federal reforms related to the COVID pandemic
- Improved cooperation, support and follow up, data sharing and cross-agency training from other agencies (OIG, IDPH, DoA)
- Build in flexibility to evolve as the industry evolves and establish ongoing channels of communication for new, proposed, or upcoming changes

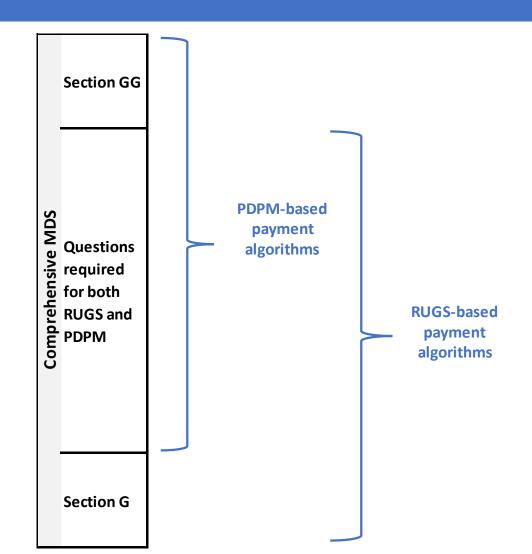
## Original Objectives and Principles

#### **Relevant to Today's Discussion:**

- Transparent, outcome driven, patient-centered model with increased accountability
- Transition away from RUGS to federal PDPM case-mix nursing component
- Modify the support and capital rate into a set base rate similar to Medicare non-case-mix rate
- End the \$1.50 bed fee and increase the occupied bed assessment to create a single assessment program which maximizes federal revenue
- Directly tie funding/rates/incentives to demonstrable and sustained performance on key quality reporting metrics
- Documentation to support, review and validation of level of care coding and appropriateness, outliers, actual patient experiences, etc.
- Align regulation and payment incentives to the same goals
- Ensure appropriate incentives for community placement, including both uniform and MCO-specific incentives
- Recalibrate/rethink payment for nursing home infrastructure to support emerging vision for the industry in the wake of the COVID-19 crisis, including single-occupancy rooms, certified facilities
- Integrate emerging lessons and federal reforms related to the COVID pandemic
- Improved cooperation, support and follow up, data sharing and cross-agency training from other agencies (OIG, IDPH, DoA)
- Build in flexibility to evolve as the industry evolves and establish ongoing channels of communication for new, proposed, or upcoming changes

## Composition of PDPM v. RUGS

CMS' original plan was to eliminate Section G and add Section GG effective 10/1/2020, but allowed states to retain Section G, which Illinois did.



#### **Key Differences**

#### **Timeframe**

- Section G has retrospective 7-day window
- Section GG has a 3-day window at the beginning of a PPS stay

#### Content

- Section G assesses ADLs (10), Bathing, Balance, Range of Motion, Device use, and Rehab Potential
- Section GG assesses Prior Device Use, Everyday Activities (4),
   Self Care (7), and Mobility (10)

#### Classification algorithm

- RUGS incorporates 4 ADLs from Section G
  - Bed Mobility, Transfer, Eating, Toilet Use (both columns)
- PDPM incorporates these from Section GG
  - 11 ADLs from Self-Care and Mobility sections, including Eating, Toilet Hygiene, Sit to Lying, Lying to Sitting, Sit to Stand, Chair/Bed Transfer, Toilet Transfer

## State Staffing Regulations

### **Staffing Effort (hours/day)**

Classifications

Skilled

Resident

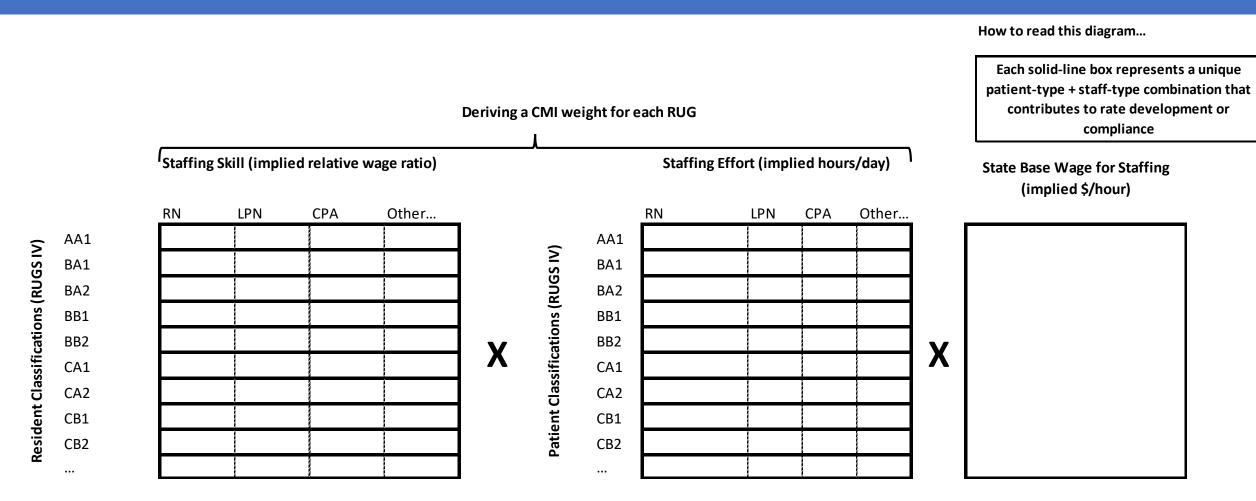
RN LPN **CNA** Therapy Other... Intermediate

Contribution to case mix-adjusted direct care staffing minimum for facility:

2.5 hours per resident day

3.8 hours per resident day

# State payment for SNF staffing (per diem for each resident)



Important Note: Separation of skill and effort and associated dotted line detail reflects only the *initial, historical calculation of CMIs by Medicare.* 

# STRIVE Time Study Background for Potential Application to Payment or Regulation

#### **STRIVE Nursing Staff Time Package**

11/28/2011 V1.00

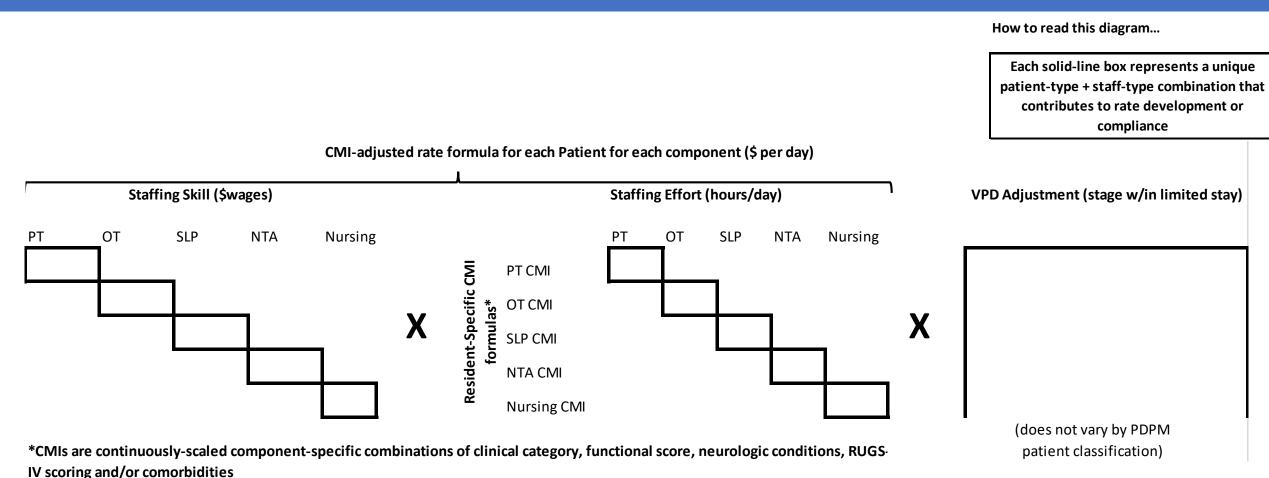
Table 1.
Staff Categories, Roles and Wage Weights

Staff	Staff Role Label		Wage
Category	(in CSV Files)	Staff Role Description	Weight
RN	RN	Registered Nurse	2.58
	Resp. Ther.	Respiratory Therapist	2.14
LPN	LPN	Licensed Practical Nurse or Licensed Vocational Nurse	1.65
Aide	CNA, GNA, RCT	Certified Nursing Assistant or	1.00
		Geriatric Nurse Assistant or Resident	
		Care Technician	
	Cert. Med. Aide	Certified Medicaion Aide	1.00
	Restor. Aide	Restorative Aide	1.20
	Bath Aide	Bath Aide	0.85
	Feeding Aide	Feeding Aide	0.85
	Psych Aide	Psychiatric Aide	1.08
	Non Cert. Care Tech	Non Certified Care Technician	0.85
	Clin. Assoc.	Clinical Associate	1.00
	Transportation	Transportation Aide	0.85
	Resp. Ther. Asst.	Respiratory Therapist Assistant	1.76

#### Source:

https://www.cms.gov/Medicare/Medicare-Fee-for-Service-Payment/SNFPPS/TimeStudy

# New Medicare PDPM Staffing Payment Methodology (per diem for each resident)



## Therapy in RUGS v. PDPM

#### Assessment of need for therapy

#### Uses initial 5-day and quarterly MDS

Based on the number of days & minutes coded and ADL function there are two ways to meet RUGs Rehab Category:

- $\geq$  5 days AND  $\geq$ 150 minutes in any therapy; or
- 3 days AND  $\geq$ 45 minutes in any therapy AND  $\geq$  2 restorative interventions

#### Uses initial 5-day MDS

- Determine the resident's primary diagnosis clinical category using ICD-10 codes AND whether to use default diagnosis instead. Determine whether the resident received a major joint replacement, spinal surgery, orthopedic surgery, or significant non-orthopedic surgical during prior inpatient stay (Several options)
- 2. Determine the resident's PT Clinical category (11 options)
- 3. Calculate the function score using items in GG
- 4. Determine the resident's PT group using case mix table

#### Impact on payment

- Raises facility's CMI with 2Q lag
- Facility's provision of therapy factors directly into future payment
- Need for therapy affects the CMIbased prospective payment
- Facility's provision of care does not factor directly into payment

# PDPM-based payment

**RUGS-based** 

## Issues and Considerations for Staffing

- What staffing policy objectives might be reflected in a Medicaid payment formula?
  - Pushing the statewide average up?
  - Raising the lowest facility averages up to a minimum?
  - Tightening resident-to-staffing assignments?
  - Increasing staff continuity and within-facility tenure?
- Should changes to the current regulatory standard incorporate additional types of direct care staff?
- Should the regulatory and payment standards be aligned?
- Should staffing be separately reimbursed?
- How detailed should staffing be tracked and reimbursed/funded? How precisely should skilled v. unskilled staffing be regulated and compensated? Is there a current mismatch between measured case mix and necessary skill mix?
- Would PDPM need to be (re-)calibrated to match Medicaid's case mix, i.e., are there case-types that are missing or mis-calibrated? What was the patient base for the studies and models now underlying Medicare PDPM CMIs?
- How might the VPD duration/stage adjustment be addressed in a state payment methodology?
- Should the state mimic Medicare by building rates from individuals up into an aggregate for facilities?
  - How "prospective" would state payment be, i.e., v. also reconciling to observed case mix over time?
  - What are the implications for data collection?
    - Operational/procedural and cash flow implications?
    - Relationship between case mix profiles used in payment and regulation of staffing ratios?

**Key topic for today** 

## Today's Agenda

- Recap and Overview
- Questions and brief comment from Staffing Week 1
- New Content: Staffing Week 2
  - NF Staffing in Illinois: available data and analysis
  - Potential policy objectives
- Questions and brief comment on today's content
- Next Steps and Request for content (e.g., on Quality)

## Today's Agenda

- Recap and Overview
- Questions and brief comment from Staffing Week 1
- New Content: Staffing Week 2
  - NF Staffing in Illinois: available data and analysis
  - Potential policy objectives
- Questions and brief comment on today's content
- Next Steps and Request for content (e.g., on Quality)

## Staffing Levels in Illinois SNFs

## • Illinois is very close to the national staffing average

- For RNs only, US = IL = .38 hours per resident per day
- For RNs+LPNs+CNAs, US=3.21 hours per resident per day and IL=3.29
- Source: currently-posted PBJ data (case mix adjusted)

NOTE: This slide contains incorrect analysis and interpretation. Please see October 22, 2020 supplemental presentation for corrected analysis and interpretations.

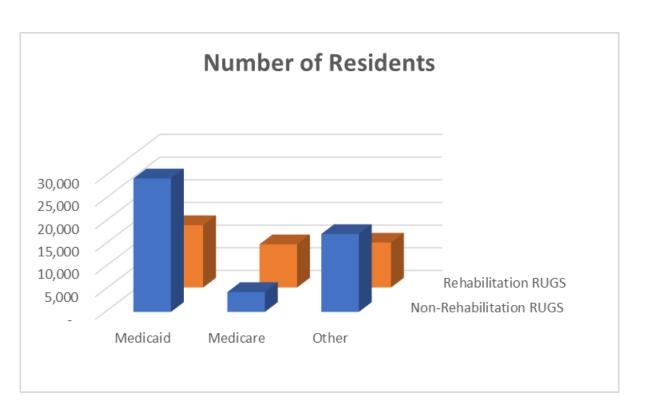
## Total staffing falls slightly below the STRIVE study target

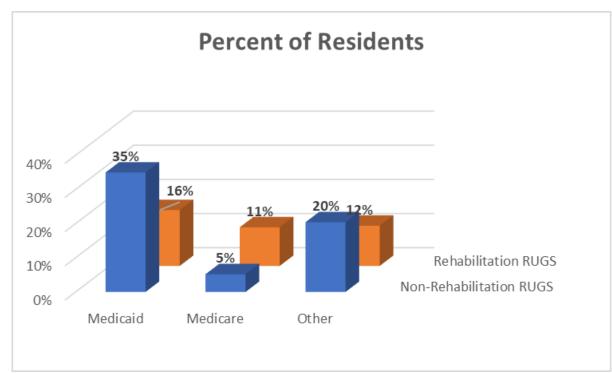
- ~270,000 hours of *direct* staffing in Illinois SNFs each day
- Statewide staffing is about 3% below a statewide STRIVE target for total hours
- Sources: 4Q2019 MDS scores (n=720), Q42019 PBJs (n=625), and applying RUGS-IV 48 STRIVE targets (as in Round 1 CARES/CURE funding)

## Staffing varies widely across Illinois SNFs

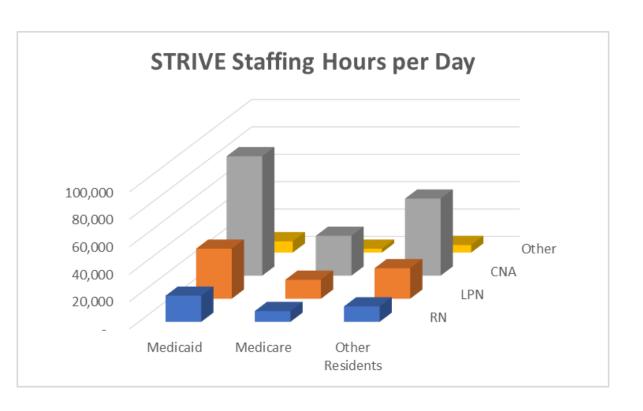
- SNFs that are below the STRIVE target miss the target by a combined 12%
- SNFs that are above the STRIVE target exceed the target by a combined 9%
- In total, each group departs from the STRIVE target by 10s of thousands of hours per day
- Source: 4Q 2019 PBJs (n=625)

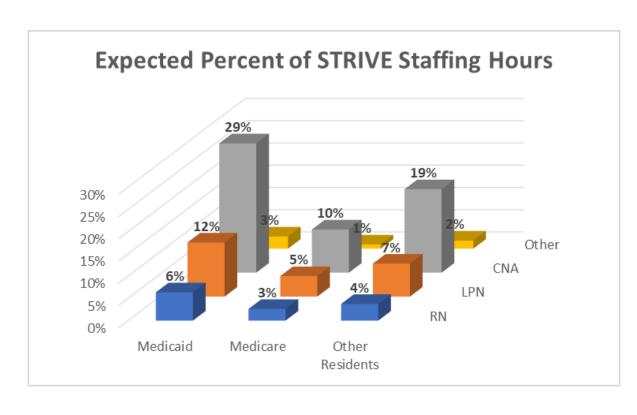
# Payer and Resident Case Mix in Illinois SNFs MDS 4Q 2019; 48 RUGS-IV Categories





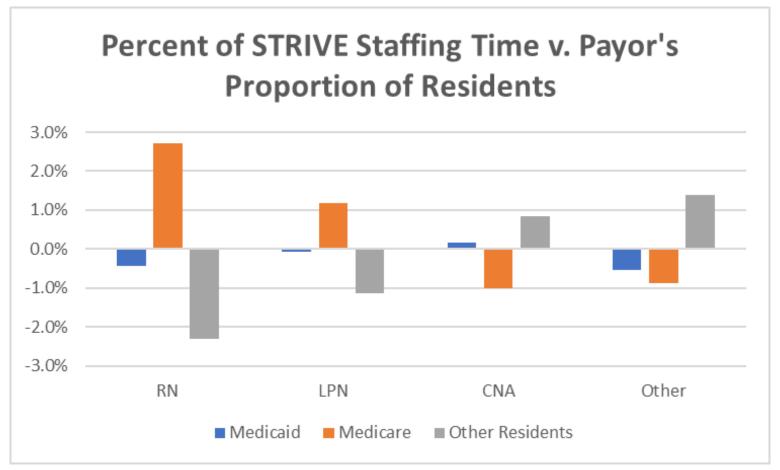
# Hypothetical STRIVE-Based Staffing Hours by Payer MDS 4Q 2019; All Direct Care Staff Time





Note: Staff time by payer and resident is not tracked and recorded. These allocations are a hypothetical characterization for illustrative purposes only.

## STRIVE Hours v. Resident Payer Mix MDS 4Q 2019; All Direct Care Staff Time



Note: Staff time by payer and resident is not tracked and recorded. These allocations are a hypothetical characterization for illustrative purposes only.

## Additional Questions about Staffing

#### Permanent v. contract staffing

- Attempted to use 2018 and 2019 CR data
- SNF Staffing (RN, LPN, and CNAs) appears to be +/- ~2% "consultant"
- Therapists only show .1% "consultant"
- Does p. 20 of the CR reflect all contract work, or is there some classification of non-employee or shared employee reported elsewhere?
- Is the remaining 98% employed and facility-specific, or do some reported in that category serve multiple facilities, i.e., within a system?

#### How has staffing changed in 2020?

- Will the decline in census in 2020 be reversed?
- What is happening in the nursing and CNA labor markets since March?

#### Continuity

- Can this be measured with data that is currently reported?
- STAR Ratings [Next week]

## Today's Agenda

- Recap and Overview
- Questions and brief comment from Staffing Week 1
- New Content: Staffing Week 2
  - NF Staffing in Illinois: available data and analysis
  - Potential policy objectives
- Questions and brief comment on today's content
- Next Steps and Request for content (e.g., on Quality)

## Potential Policy Objectives, Considerations and Remaining Questions

#### **Considerations**

## understaffing

- Poor management reduces job satisfaction, increases turnover and is difficult to fully compensate
- Infection control would improve at or above minimum staffing levels

## Increase staffing (broadly)

Eliminate

Increasing overall staffing levels would also reduce resident assignment ratios

### Increase staffing continuity

Continuity can be measured with turnover, retention, tenure, patient assignment durations, and resident-staffassignment ratios

#### **Key Questions**

- Are low-staff NHs generally low-performing?
- How to improve low-performing facilities?
- What other facility characteristics affect job satisfaction (e.g., location, age, size, case mix)?
- How might the nursing market respond to increased demand?

- How important is CNA turnover and can it be reduced?
- Would assignment ratios inevitably improve with increased overall staffing ratios?
- How tightly are staffing assignments managed?

## **Questions & Next Steps**

- Questions and brief comment on today's content
- Potential focus for next meeting(s)
  - Non-nursing components of Medicare PDPM payments
  - STAR ratings for staffing
  - Target ratios & other staffing quality measures
- Request for content