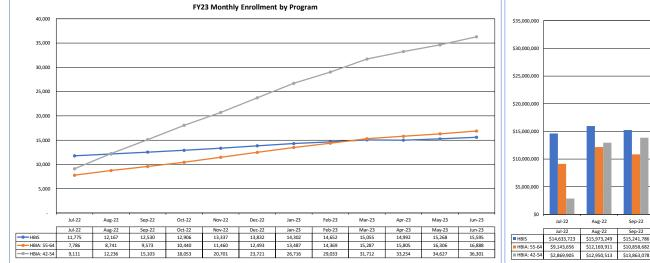
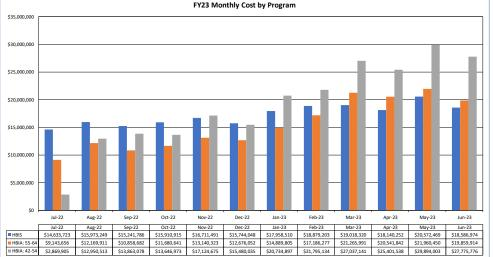
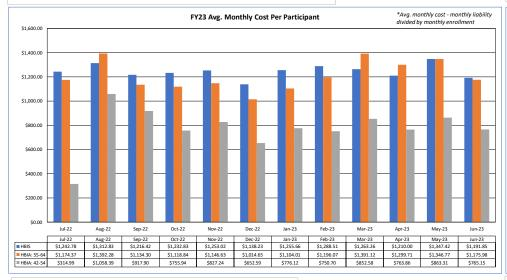
HBIA - HBIS Program - FY23 Dashboard

The following FY23 data is an analysis completed by HFS for the following programs: Health Benefits for Immigrant Seniors 65+, Health Benefits for Immigrant Adults ages 55 - 64, and Health Benefits for Immigrant Adults ages 42 - 54. The purpose of this analysis is to present the programs' enrollment and liability data to stakeholders and the public in a more consumer-friendly way.

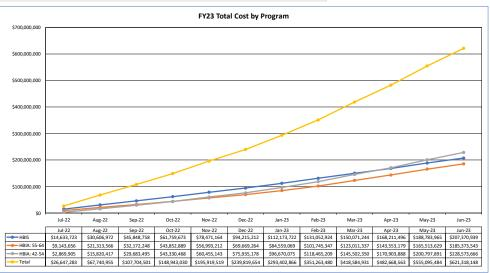




^{*}PIT enrollment as of 09/18/23. Data will change depending on when it is refreshed *Enrollment as of the last day of each month



*Liability reported in the month claims were approved for payment by HFS



*Displayed numbers are cumulative for the fiscal year through the listed month

*Liability reported in the month claims were approved for payment by HFS (DCN date)

*avg. cost represents DCN date liability for the month divided by total enrollment for that month