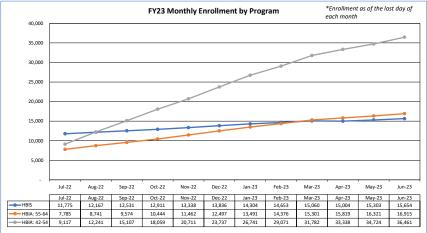
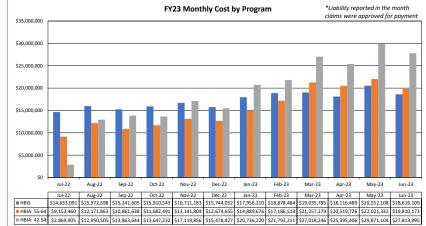
HBIA - HBIS Program - FY23 Dashboard Charts

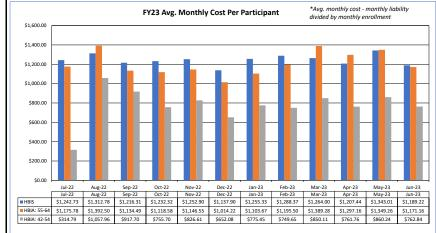
The following FY23 data is an analysis completed by HFS for the following programs: Health Benefits for Immigrant Seniors 65+, Health Benefits for Immigrant Adults ages 55 - 64, and Health Benefits for Immigrant Adults ages 42 - 54. The purpose of this analysis is to present the programs' enrollment and liability data to stakeholders and the public in a more consumer-friendly way.



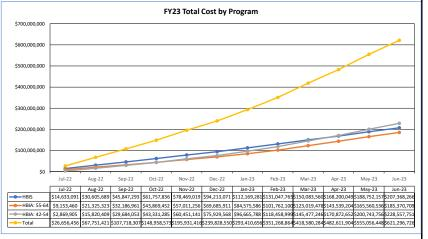


*PIT enrollment as of 10/10/23. Data will change depending on when it is refreshed

*Enrollment as of the last day of each month



*Liability reported in the month claims were approved for payment by HFS (DCN date)



Liability reported in the month claims were approved for payment by HFS (DCN date) lavg. cost represents DCN date liability for the month divided by total enrollment for that month

^{*}Displayed numbers are cumulative for the fiscal year through the listed month